Drawing Studio #2

Coloured Pencil Crayon Candy

Your Task


- You will create a drawing using pencil crayons of candy.
 - Must have a variety of values and colours
 - Must be from a photo taken by YOU

 Your idea and sketches must be approved before you begin.

Creative Process


- Before you begin your art work, you must first follow the creative process in your sketchbook by:
- Generating and brainstorming ideas research images, come up with an idea, what are you trying to achieve/say through your art?
- Planning exhaust all ideas before settling, gather necessary supplies
- Exploring and experimenting create rough sketches, practice techniques
- Revising and refining discuss with peers and teacher if necessary, edit rough work
- Create begin good copy, take your time, when in doubt, ask me!

	Criteria	Mark
FOUNDATIONS	- You came to class prepared	
Prep-work & Studio	- You tried your very best	/10
work	- You met deadlines	
	- You followed instructions	
	- You used class time well	
	- You found appropriate images to work from	
	- You asked for advice when needed	
CREATING	- The images are accurately drawn	
Drawing/Technique	- You have built up several values from very light to very dark	/30
	- You have met all the criteria	
Design/Composition/	- You showed an awareness for elements and principles of design	
Elements and	- Your composition is interesting and successful	
Principles	- You have layered your colours	
	- You have captured the reflective surfaces successfully and	
Quality/Neatness/	realistically	
Craftsmanship	- Your paper is flat, no folds or creases	
	- Your paper is tear-free	
	- There are no smudges or fingerprints visible	
	- All unnecessary lines and marks have been erased	
REFLECTING	To be discussed	
Critique (self or peer)		/10

























Morall







Quick overview from start to finish – mussel shell http://www.youtube.com/watch?v=Y7mLC4joBWo

Apple demo: start at 2 min

<u>http://www.youtube.com/watch?v=yCNSHYALj-</u> Q&NR=1&feature=endscreen

Cherries:

http://www.youtube.com/watch?v=00Bm65vt Me8

Realistic Eye:

http://www.youtube.com/watch?v=l-7xtrYzYig

Light Bulb:

http://www.youtube.com/watch?v=c1QhTDBS